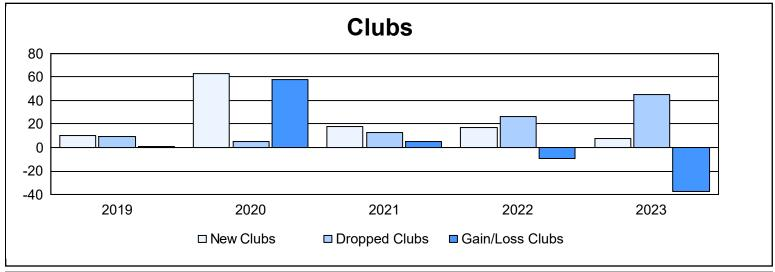
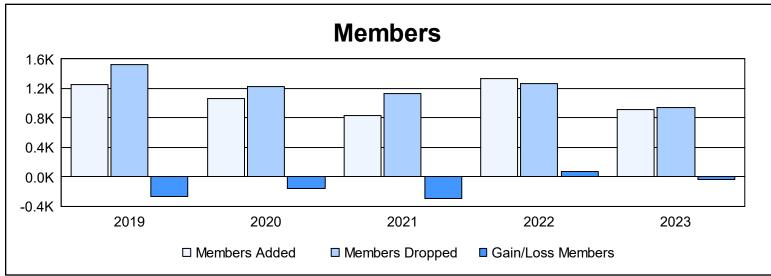
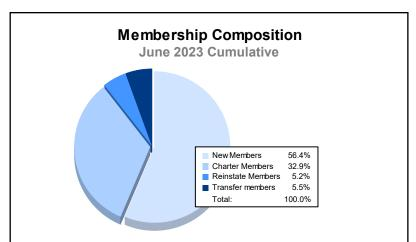
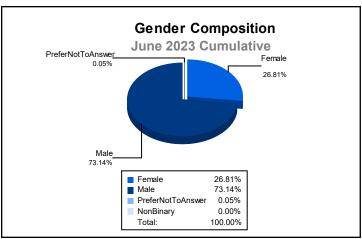
District 3233E2 As of June 2023 Cumulative

Year	New Clubs	Dropped Clubs	Gain/ Loss Clubs	New Members	Charter Members	Reinstate Members	Transfer Members	Total Member Added	Total Members Dropped	Gain/ Loss Members
2018-2019	10	9	1	613	328	303	15	1,259	1,525	-266
2019-2020	63	5	58	322	551	179	15	1,067	1,223	-156
2020-2021	18	13	5	481	215	111	27	834	1,130	-296
2021-2022	17	26	-9	698	445	158	36	1,337	1,268	69
2022-2023	8	45	-37	512	299	47	50	908	939	-31
Average	23	20	4	525	368	160	29	1,081	1,217	-136









MBR0065 Page 2 of 2 10/6/2023 2:53:28PM